Frequency Mixer

Level 7 (LO Power + 7 dBm) 20 to 1500 MHz

Maximum Ratings

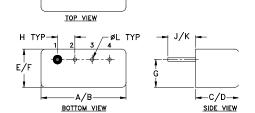
Operating Temperature	-55°C to 100°C
Storage Temperature	-55°C to 100°C
RF Power	50mW
IF Current	40mA

Permanent damage may occur if any of these limits are exceeded

Pin Connections

LO	4
RF	1
IF	2
GROUND	3
CASE GROUND	3

Outline Drawing



Outline Dimensions (inch)

F	Ε	D	С	В	Α
.230	.210	.255	.240	.500	.480
5.84	5.33	6.48	6.10	12.70	12.19
wt	L	K	J	Н	G
grams	.020	.20	.14	.100	.16
19	0.51	5.08	3 56	2.54	4.06

Features

- low conversion loss, 5.7 dB typ.
- high L-R isolation, 42 dB typ.
- wideband, 20 to 1500 MHz
- rugged welded construction

Applications

- satellite & distribution
- GSM/ISM



+RoHS Compliant The +Suffix identifies RoHS Compliance. See our web site for RoHS Compliance methodologies and qualifications

Electrical Specifications

FREQUENCY (MHz) CONVERSION LOSS (dB)				LO-RF ISOLATION (dB)				LO-IF ISOLATION (dB)					IP3 @ CENTER BAND (dBm)					
LO/RF	IF	Mid-Band m _Total			L M U			L M U			J							
f _L -f _U		X	σ	Max.	Range Max.	Тур.	Min.	Тур.	Min.	Тур.	Min.	Тур.	Min.	Тур.	Min.	Тур.	Min.	Тур.
20-1500	DC-1000	5.7	0.04	9.0	9.0	54	40	42	30	39	25	40	25	32	18	23	8	12

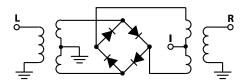
1 dB COMP.: +1 dBm typ.

 $M = mid range [10 f_i to f_i/2]$ $L = low range [f_i to 10 f_i]$ $U = upper range [f_{ij}/2 to f_{ij}]$ m= mid band $[2f_i \text{ to } f_i/2]$

Typical Performance Data

	quency MHz)	Conversion Loss (dB)	Isolation L-R (dB)	Isolation L-I (dB)	VSWR RF Port (:1)	VSWR LO Port (:1)	
RF	LO	LO +7dBm	LO +7dBm	LO +7dBm	LO +7dBm	LO +7dBm	
20.00	50.00	5.76	69.06	50.01	1.56	2.37	
40.00	70.00	5.54	63.75	45.70	1.44	2.31	
50.00	80.00	5.44	61.73	43.88	1.56	2.17	
100.00	70.00	5.38	56.05	38.99	1.62	2.16	
158.75	128.75	5.40	52.30	36.23	1.89	2.18	
200.00	170.00	5.41	49.90	34.38	2.12	2.20	
297.50	267.50	5.58	46.54	31.36	2.25	2.23	
436.25	406.25	5.81	46.39	28.70	2.65	2.27	
500.00	470.00	5.94	46.35	27.70	3.02	2.33	
575.00	545.00	6.28	45.43	26.65	3.26	2.35	
713.75	683.75	6.65	43.76	25.47	3.36	2.38	
750.00	720.00	6.73	43.43	25.18	3.43	2.42	
852.50	822.50	6.83	42.21	24.77	3.60	2.54	
991.25	961.25	7.20	40.31	22.85	3.65	2.71	
1000.00	970.00	7.15	40.23	22.65	3.65	2.84	
1130.00	1100.00	7.28	38.87	19.85	3.62	2.90	
1268.75	1238.00	7.27	38.46	17.22	3.58	3.10	
1407.50	1377.50	7.29	37.61	14.48	3.50	3.39	
1453.75	1423.75	7.22	37.14	13.58	3.42	3.62	
1500.00	1470.00	7.38	36.87	12.98	3.39	3.76	

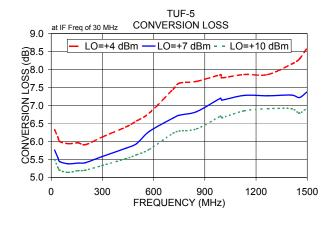
Electrical Schematic

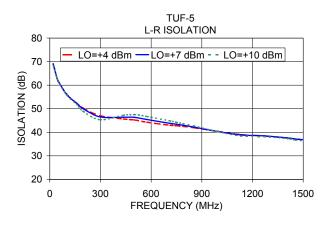


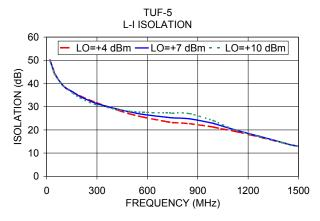
A. Performance and quality attributes and conditions not expressly stated in this specification document are intended to be excluded and do not form a part of this specification document.

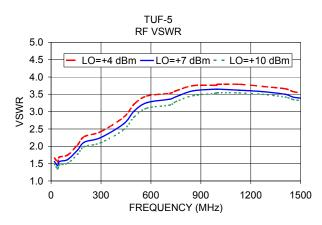
B. Electrical specifications and performance data contained in this specification document are based on Mini-Circuit's applicable established test performance criteria and measurement instructions.

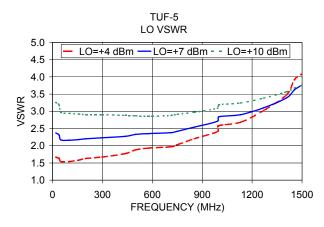
C. The parts covered by this specification document are subject to Mini-Circuit's standard limited warranty and terms and conditions (collectively, "Standard Terms"); Purchasers of this part are entitled to the rights and benefits contained therein. For a full statement of the Standard Terms and the exclusive rights and remedies thereunder, please visit Mini-Circuits' website at www.minicircuits.com/WCLStore/terms.jsp

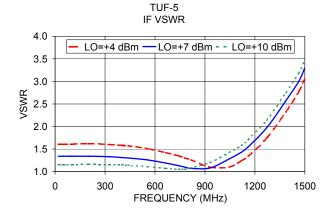












A. Performance and quality attributes and conditions not expressly stated in this specification document are intended to be excluded and do not form a part of this specification document.

B. Electrical specifications and performance data contained in this specification document are based on Mini-Circuit's applicable established test performance criteria and measurement instructions.

C. The parts covered by this specification document are subject to Mini-Circuit's standard limited warranty and terms and conditions (collectively, "Standard Terms"); Purchasers of this part are entitled to the rights and benefits contained therein. For a full statement of the Standard Terms and the exclusive rights and remedies thereunder, please visit Mini-Circuits' website at www.minicircuits.com/WCLStore/terms.jsp